# HydroSure

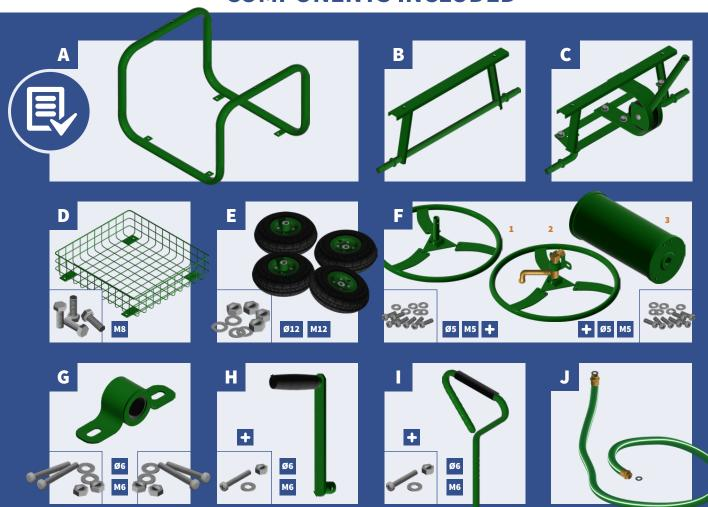
IRRIGATION SYSTEMS THAT WORK

# 150m Heavy Duty Hose Reel Pull Cart with Swivel Wheels

www.hydrosure.com

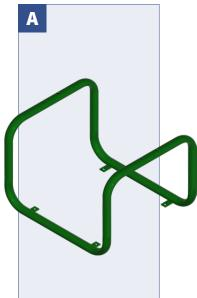


#### **COMPONENTS INCLUDED**





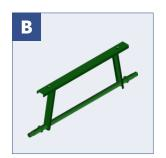




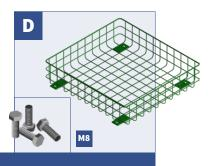
Place the Frame (A) on Top of Rear Axle (B) and Front Axle (C) and Align the Mounting Holes.

Lower the Mesh Basket (D) into the Frame (A) and Align the Mounting Holes.






















Secure the Wheels using Large M12 Nuts and Large Ø12 Washers.




















Place Assembled Hose Drum (F) onto the Frame.
Ensure the Brass Valve with Bearing Bracket is on the same side as Front Axle (C).







Secure the Bearing Bracket using M6 Bolts, Ø6 Washers and M6 Nuts (G).





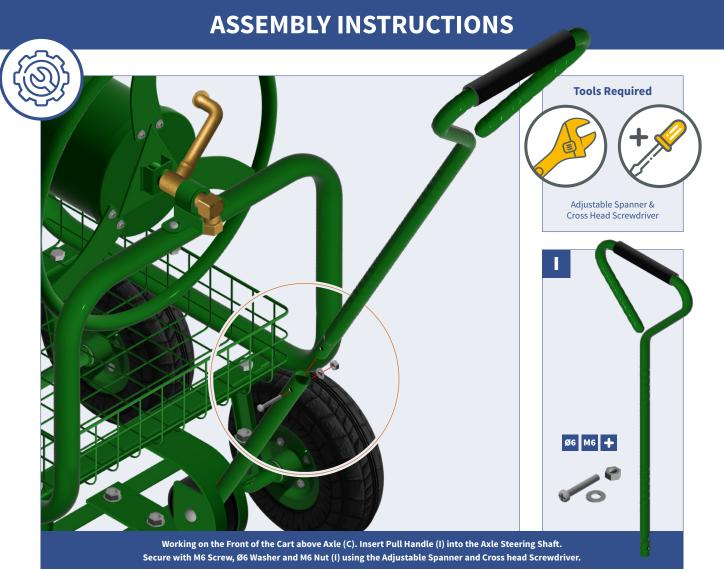


At the Rear of the Cart above Axle (B). The Drum Shaft will be resting on top of the Frame. Slide Bearing Bracket (G) onto the Drum Shaft and Align with the Two Holes on the Frame. Secure with M6 Bolts, Ø6 Washers and M6 Nuts (G).





Slide the Winder Handle (H) onto the Axle Shaft. Secure with M6 Screw, Ø6 Washer and M6 Nut (H) using the Adjustable Spanner and Cross head Screwdriver.





#### 150M HEAVY DUTY HOSE REEL CART WITH BASKET

